## MAP-21: New Opportunity for Managing Pavements

#### **Gordon Proctor**

Midwest Pavement Preservation Partnership

0 00

Nov. 12, 2013

### MAP-21: New Promise for Pavement Management

- MAP-21 opens an era in which long-term performance and sustainability of the highway system may be considered
- Long over due
- What service affects more people than pavements?



#### MAP 21: A New Era

- MAP-21 initiates a new era for U.S. transportation agencies focusing on:
  - Performance management
  - Asset management
  - Risk management
- States must develop risk-based, performancebased asset management plans for at least the NHS

#### **MAP-21 Performance Declaration**

- Performance management will transform the Federal-aid highway program
- Provide a means to the most efficient investment of Federal transportation funds
- Focus on national transportation goals
- Increase accountability and transparency of the Federal-aid highway program
- Improve decision making through performance based planning and programming.

#### **Asset Management Definition**

- Asset management is a strategic and systematic process of operating, maintaining, and improving physical assets
- To identify a structured sequence of maintenance, preservation, repair, rehabilitation, and replacement actions
- That will achieve and sustain a desired state of good repair over the lifecycle of the assets at minimum practicable cost.



#### **Risk Defined**

- Risk is the positive or negative effects of uncertainty or variability upon agency objectives.
- Risk management is the cultures, processes and structures that are directed towards the effective management of potential opportunities and threats.



## The Complementary Role of Risk

- Risk management complements performance and asset management
- AM and Performance Management seek to ensure reliable, predictable performance
- Risk addresses the unpredictable variables that could impede your asset management or performance management plans
- 'The best laid plans of mice and men.......'
- Or, stuff happens



# A Complementary Process

- Performance and Asset Management seek to ensure reliable, dependable processes and outcomes
- The opposite of reliability is variability
- Risk management seeks to reduce the variability of desired outcomes





#### **Risk Affects Many Areas**

- Risk can be anything that may impede an objective or create a new opportunity
  - Economic risks caused by prices
  - Decision risks caused by bad data, information
  - External risks such as climate
  - New opportunities such as new technology, materials or processes



#### Not All Risks Are Negative

- Risk are more than just threats. They include:
  - Threats
  - Variability
  - Change
  - Uncertainty
  - Opportunity
- This includes risks to achieving objectives, to customer satisfaction to sustaining infrastructure condition and performance



#### A Focus on Targets, Outcomes

- The focus of the Federal-Aid program expands to include setting and achieving condition and performance goals and targets
- The role of risk management is to inform decision makers why those goals targets may be uncertain in the years ahead





REPORT 1: OVERVIEW OF

- Reports examine how risk management complements Transportation Asset Management
- They define and illustrate how risk can be applied

Risk-Based Transportation Asset Management:

Evaluating Threats, Capitalizing on Opportunities

Risk-Based Asset Management:

Examining Risk-based Approaches to Transportation Asset Management

#### **Risk-Based Transportation Asset Management:**

Achieving Policy Objectives by Managing Risks

REPORT 3: RISKS TO ASSET MANAGEMENT POLICIES

10

SEPTEMBER 201

Risk

2

U.S. Department of Transportation

Federal Highway Administratio

US.Department of Transportation Federal Highway Administratio

RF

REPORT 2: MANAGING

LEVELS IN A TRANSP

11/22/2013

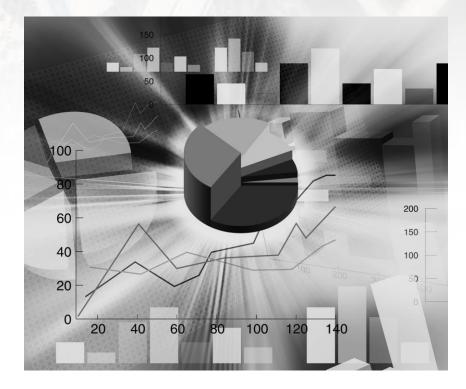
US Department of Transportation

#### What Are the Scope and Content of a Riskbased Asset Management Plan?

- Includes strategies that lead to a program of projects that would make progress toward achievement of the State targets for asset condition and performance of the NHS
- States must address pavements and bridges but are encouraged to include all infrastructure assets within the highway right-of-way in their risk-based asset management plan. (Also can include roads other than on the NHS.)

## The Need to Measure Carefully

- The old say is, 'what gets measured, gets managed'
- My new saying, 'Performance measures are like prescription drugs. They can cure or kill you.'
- It all depends on how you chose and use



#### **Potential Problems with Measures**

- A focus only on meeting short-term condition targets can encourage a 'worst first' approach
- Does not predict future trends
- We won't know where we're heading



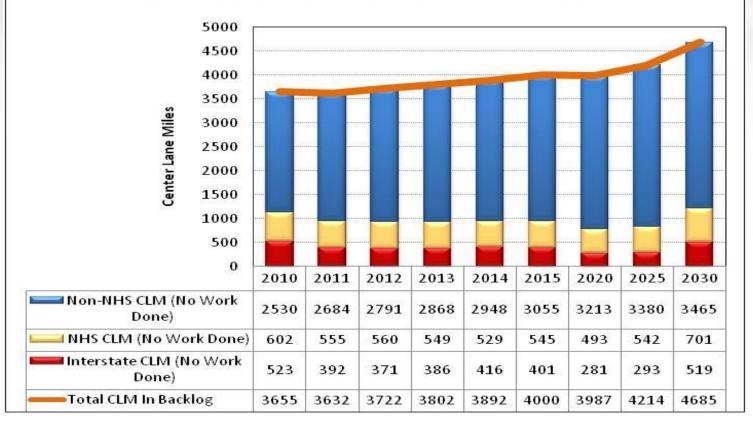
#### What are better measures

- Measures that encourage a long-term, lowest lifecycle approach
- Leading indicators of where the system is going
- They can encourage sound preservation, preventive maintenance and asset management principles
- Here are some examples



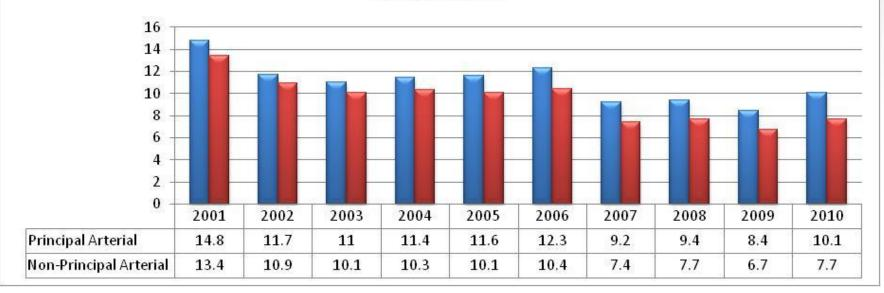
#### **Utah DOT Investment Backlog**

#### BackLog -Interstate, NHS and Non-NHS



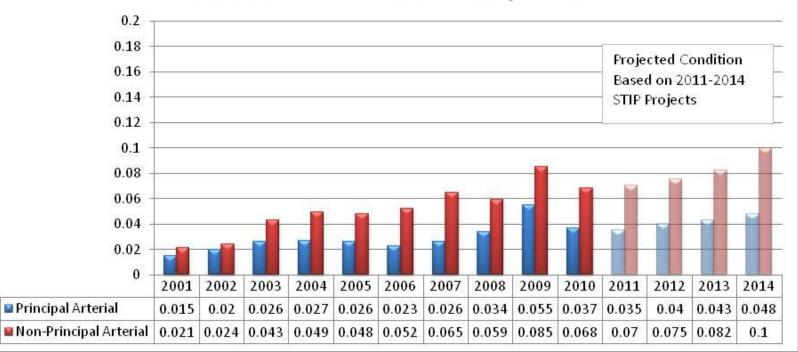
### **Declining Value of Pavements**

#### Minnesota Statewide Pavement Average Remaining Service Life



#### **MnDOT's Pavement Forecast**

Statewide "Poor" Ride Quality Index



#### **Ohio Preservation Measures**

- Overall rate of network average pavement section decline
- Reducing miles experiencing above-average condition decline
- Percentage of preventive maintenance target met
- Programming to achieve short-term, mid-term and long-term pavement-condition targets

## Infrastructure Sustainability Measures

- Hopefully we'll see a growing focus on metrics that encourage sustainability, preservation
- Australians use
  - Asset Sustainability Index
  - Asset Consumption Ratio
  - Asset Renewal Funding Ratio



#### Definitions

#### Asset Sustainability Ratio

Expenditures on Asset Renewal Depreciation of Assets

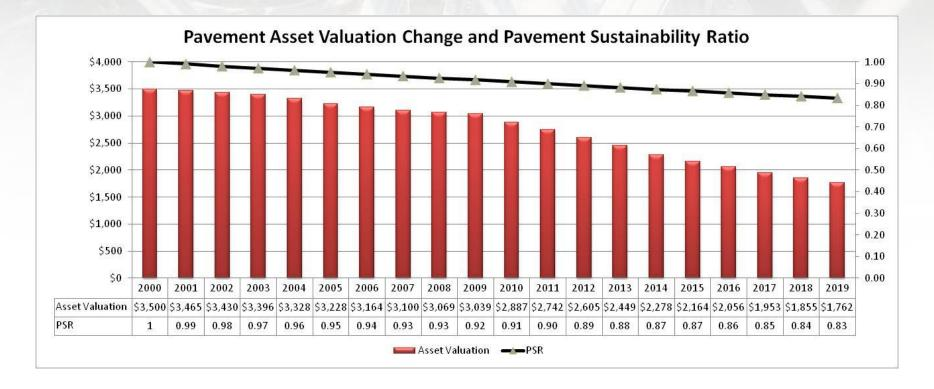
Asset Consumption Ratio

<u>Current Value of Assets</u> Replacement Cost of Assets

Asset Renewal Ratio

<u>NPV Invested Over 10 Years</u> Needed Investment to Sustain Assets

#### **Declining Asset Values**



## My Hope for MAP-21

- It leads to a focus on leading measures
- Improves focus on long-term asset performance
- Incentivizes sound asset management, preservation principles
- Lead to improved management systems to provide sound, leading indicators of future condition trend lines